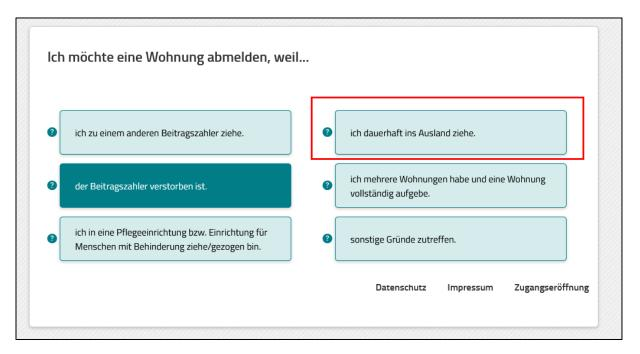
Guide: How to deregister from the license fee due to leaving Germany

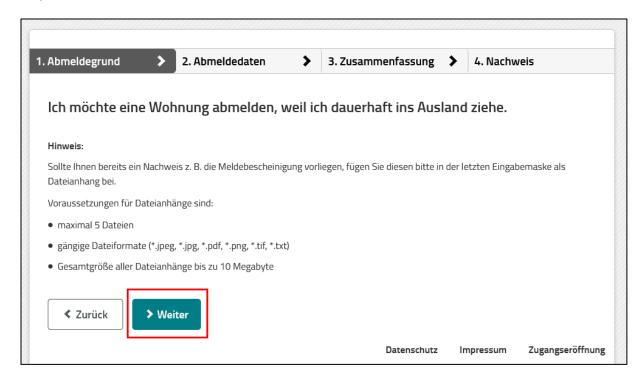
Step 1: Go to:

https://www.rundfunkbeitrag.de/buergerinnen und buerger/formulare/abmelden/index ger.html

Step 2: Select the first button on the right: "I will move to a foreign country permantly"



Step 3: Click on the button "Weiter" (= "next")

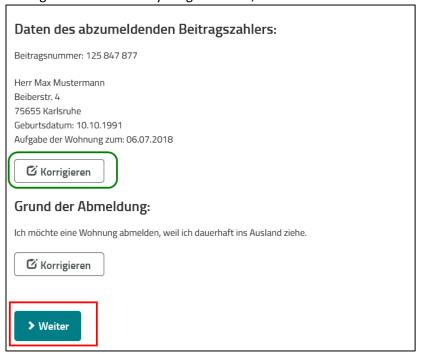


Step 4: Fill in your personal data and click on "Weiter"

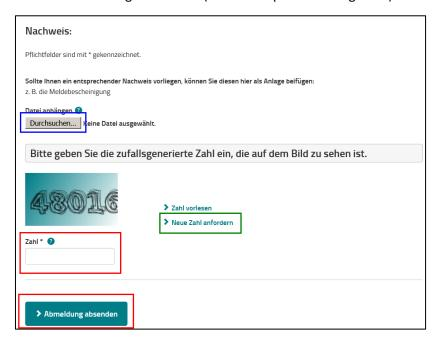
	_
Daten zum abzumeldenden Beitragskonto:	
Pflichtfelder sind mit * gekennzeichnet.	
Anrede *	Ms./Mr.
	1015./1011.
Frau Herr	
Vorname *	 First Name
	Thist Name
Nachname *	Last name
	Last Harric
Geburtsdatum *	
	Date of birth
Tag Monat Jahr	Date of Sirtin
Adresse der abzumeldenden Wohnung:	Address of the apartment in
PLZ * Ort *	Germany for which you pay
	the license fee:
	Zip code, City
Straße * Hausnummer *	Street, Number
Beitragsnummer * ②	Your/your roommates license
	fee registration number
Die vollständige Aufgabe der Wohnung erfolgt zum: *	
	Moving out date
Tag Monat Jahr	8 3 3 3 3 3 3
All the desired	
Abmeldebestätigung	Select: "Send the confirmation
Die Abmeldebestätigung soll an eine abweichende Anschrift erfolgen:	to another address"
Anrede *	Fill in your home address:
Frau Herr Firma	Mr./Mrs.
Vorname	
vorname	First name
Nachname/Firma *	
	Last name
PLZ * Ort *	
	Zip code, City, Country
Straße * Hausnummer *	
	Street, Number
Adresszusatz 2	



Step 5: Check wether your personal data is correct. If not correct by clicking on the green button "Korrigieren". When everything is correct, click on "Weiter".



Step 6: In order to complete the form fill in the numbers you see in the field below. If you can not read them, generate a new image by clicking on the green button "Neue Zahlen anfordern". Then click on "Abmeldung absenden" (= "send request to deregister").



Optional: You can upload your deregistration confirmation from the Bürgeramt in Mannheim here (click on the blue button "Durchsuchen" (="browse")).

